Redmi note 10 user guide








## Mi Apps

## 1. Installing apps

Mi Apps is a platform where you can find lots of cool Android apps for your device. You don't need to sign in, all apps are free to download and 100% secure. All you need to do is open "Apps" and tap "Install" next to the app you like.




Scroll down to find more related apps you might like

To install an app, just tap the button

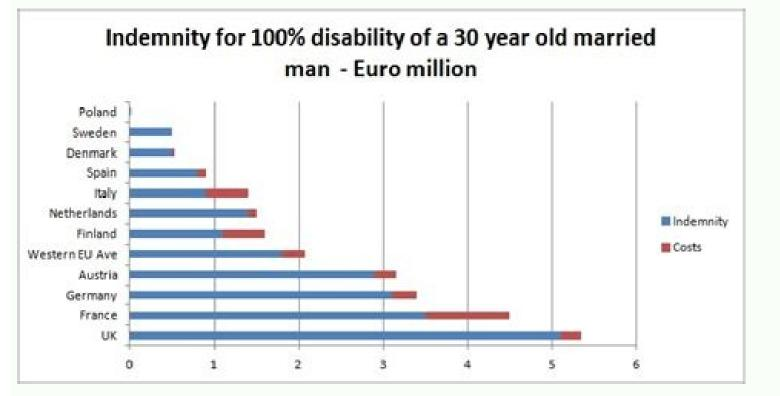
## 2. Searching for apps

Use search to quickly find the apps and games you're looking for. Enter the name of the item into the search bar and get instant results. You can install apps directly from the list of search results.











Redmi note 10 user review. Xiaomi redmi note 10 user guide. Redmi note 10 pro user guide. Redmi note 10 5g user guide. How to use redmi note 10.

Category: Redmi Note 10> Manuals> Redmi Note 10 manual here you can download Redmi Note 10 Note 10 Guides. Language: Purchase price: free download guide found 160.46 x 74.5 x 8.29 mm, 178, 80 g, Li-Po 5000 mAh, Qualcomm Snapdragon 678, Super AMOLED 16 million colors, 60 Hz, 1080 x 2400 digital pixels, 9 ppi, 4.0 pixels. Camera 48 MPX. 8000x6000 px, MP3, MMS, WIFI, GPS, LTE, Dual SIM, microSD, MicroSDHC, MicroSDKC (up to 512 GB), Android 11, Redmi Note 10 Manual in the form of PDF files in German and/or English and other languages. Explain how to use the device. It also contains important instructions for use as Redmi Note 10 Care. User instructions are also known as manuals, user manuals, user manuals, note 10 Manual, Redmi Note 10 Manual, Redmi Note 10 Manual, Redmi Note 10 You can download the Redmi Note 10 guide as PDF files about us. Once downloaded, you can view it using a pdf player and print it if necessary. Xiaomi Redmi Note10, Xiaomi Redmi M2101K7AI, Xiaomi Redmi files created by Adobe Systems and released for the first time in 1993. The goal was to create a file format for electronic documents that could be reproduced with the precision of the application, of the operating system or original hardware. platform. The goal has been achieved and reflected in the ISO 32000 standards (ISO 15930 PDF/X). This mainly used the functions of the postscript format. A PDF file reader should always be able to view and print the document in the form specified by the author. Typical conversion problems (e.g. changeCategory: Redmi Note 10 > Manuals > Redmi Note 10 User Guide. , 1080 x 2400 pixels (6.43 z) 409 ppi, 48 MPX digital camera, 8000x6000 pixels, MMS, MMS, WiFi, GPS, LTE, Dual Sim, MicroSD, MicroSDHC, MicroSDXC (up to 512 GB), Android 11, touch screen, Redmi Note 10 Tutorial as PDF file in German and/or English and other languages. In it, they are used to control the device. It also contains important usage tips such as Redmi Note 10 maintenance. User manuals are also called guides, user manuals, or instruction manuals, or instruction manuals. The Redmi Note 10 User Guide, Redmi PDF reader and print them if necessary. Xiaomi Redmi Note 10, Redmi Note 10, Xiaomi Redmi M2101K7AI, Xiaomi Redmi M2101K7AG, Quick Start Guide, User G | â Redmi Note 9 Pro â | Redmi 9c NFC â | Redmi 9c NFC â | Redmi 9t - Redmi Note 8 Pro PDF Portable Document Format (short PDF; (trans)portable format) is Platform Files is a file format developed by Adobe Systems and first released in 1993. The goal was to create a file format for electronic fonts that could be played regardless of the original application, operating system, or hardware platform. The objective was achieved and is reflected in the ISO 32000 series of standards (ISO 15930 PDF/X). The functionality of the PostScript format was widely used for this purpose. A PDF reader should always search for and print the letter specified by the author. Common conversion issues (such as changing or incorrect fonts) are ignored when changing the document between different programs. With the Xiaomi Redmi Note 10 Pro, you have a smartphone with a good display and a long battery life. You can download the corresponding operating instructions in German and in PDF format free of charge from GIGA. Xiaomi Redmi Note 10 Pro, you have a smartphone with a good display and a long battery life. presented in detail Unfortunately, there is no specific manual for Xiaomi Redmi Note 10 Pro, but there is a general manual for Xiaomi smartphones that describes the most important functions that are the same for all models of the manufacturer. You can download it by clicking the Download button at the top. Xiaomi Redmi Note 10 Pro: Open PDF User Manual. The best way to open the manual is with a PDF reader app on your smartphone. On a PC, you use a browser like Chrome or Firefox, or you can use a PDF viewer. The manual consists of a total of 56 pages, covering the following topics among others: Basic functions Telecommunications Camera Gallery Browser File manager Weather Safety notes Recorder Screen recorder Scanner In addition to the guide, you can also use Xiaomi support. Questions after reading. Below you will find various contact options. Don't want to miss out on more tech, gaming and pop culture news? Are there current tests and guidelines? Then follow us on Facebook or Twitter. GIGA Rating: Reader Rating: Home » Xiaomi » Xiaomi Redmi Note 10 5G. Press and hold the power button to turn on the device. Follow the on-screen instructions to set up your device. Visit our official website for more information: www.mi.com/global/service/userguideMIUIRedmi Note 10 5G. comes pre-installed with MIUI, our own Android operating system that provides frequent updates and user-friendly features based on everyone's recommendations. above. 200 million active users worldwide. For more information, visit en.miui.comO Dual SIM Supports dual SIM supports dual 5G card slots - dual Nano-SIM cards, both cards can be set as the main card Dual SIM 5G/4G/3G/2G supports Dual SIM VoLTE - Note: 5G connectivity may vary by country, operator's network and related services. Do not insert SIM card slot non -standard SIM cards. They can damage the SIM card broom. Warning: Do not build this device. This label indicates that this product does not have to be discarded with other household waste in the EU. Please do recycling responsibly to prevent environmental damage or human health caused by incorrect waste disposal and support the sustainable use of material resources. To safely transfer your device to recycling. Use the return and collection systems or contact the retailer where the device was initially purchased. See the link below for our environmental announcement: www.mi.com/en/about/environmental announcement is replaced by the wrong type of battery. high levels to avoid possible hearing damage. For additional security information before using the device, please read this security information. This poses an additional risk. Use approved accessories that are compatible with your device. This operating temperature range is from 0 ° C to 40 ° C, using this device in an environment that is outside the temperature range can damage the battery yourself to avoid damaging the battery or device. If the battery is inserted into the device, do not try to replace the battery yourself to avoid damaging the battery is inserted into the device. adapter. The use of other adapters can cause fire, electric shock and device and adapter damage. When the charging process is complete, remove the adapter from the device for more than 12 hours. The battery must be processed or discarded separately from household waste. Announcement of the battery may cause ignition or explosion. Separate or recycle the device according to local rules. Do not get the battery, do not damaged, stop using it immediately. Do not create a short circuit of the battery as it can cause overheating, burns or other injuries. Do not place the battery in a high temperature environment. Overheating can cause an explosion. Do not beat or press the battery should not be removed or a high temperature environment. Overheating can cause an explosion. Do not beat or press the battery should not be removed or replaced. Removing or repairing the battery should only be performed by the manufacturer's authorized repair center. Keep the device does not work correctly, contact customer service or take the device to an authorized repair center. Connect other devices according to the user manuals. Do not connect devices inconsistent with this device. In the case of the AC/DC adapter, the nest must be installed near the team. Do not use the phone in a potentially explosive environment, including areas where gas stations, lower layers on boats, transfer devices or chemicals or grains on boats. dust or metal powder. Watch all attached characters to turn off wireless devices, such as telephone or other radio devices. Turn off your mobile phone or other radio devices must be closed. Do not use the phone in cinemas, emergency services or intensive care units. He always warns all rules and provisions of hospital and health centers. If you have a medical device, contact your doctor and manufacturer of the device to determine if your phone may interfere with the operation of the device. potential intervention with a heart starter. To do this, use the ear in front of the heart starter and do not wear the phone in your chest pocket. Do not use the phone in your chest pocket. Do not use the phone in grant starter and do not wear the phone if necessary. With relevant traffic regulations and regulations. In order not to shoot with lightning, do not use the phone outside when the storm is. Do not use the phone in highly wet environments such as charging. In the bathrooms. Failure to do so may result in electric shock, damage, fire and damage to the charger safety notice, update the phone's operating system using the Software Update function created or visit one of our authorized service points. Updating software by other means may damage the device can be supported in all EU member states. Follow national and local regulations with your device. This device is restricted to indoor use when operating in the following countries: 2.4 GHz Band Restrictions: Norway: This subsection does not apply to the geographic area within a radius of 20 km from the center of NY -åsund . Category 2 buyers ensure that the power supply used meets the requirements of section 6.4.5 W of IEC/EN 62368-1 and is tested and approved in accordance with domestic or local standards or a local subsidiary. In this quick start guide, spelling mistakes can be made by Xiaomi at any time and without notice from Xiaomi. However, such changes will be included in the new graphics of the Fast Start guide (see www.mi.com/global/service/usergoide for details). All photos are for illustrative purposes only and may not represent the actual device fully reported in this advertisement. 10xiaomi redmi Note 10 5G Smartphone, Smartphone [PDF] User Manual 10 5G, Smartphone Redmi Note 10 5G Phone Smartphone [PDF] Textbook 10, 5G Smartphone, redmi note 10 5G, Cremy Cramia Smartphone