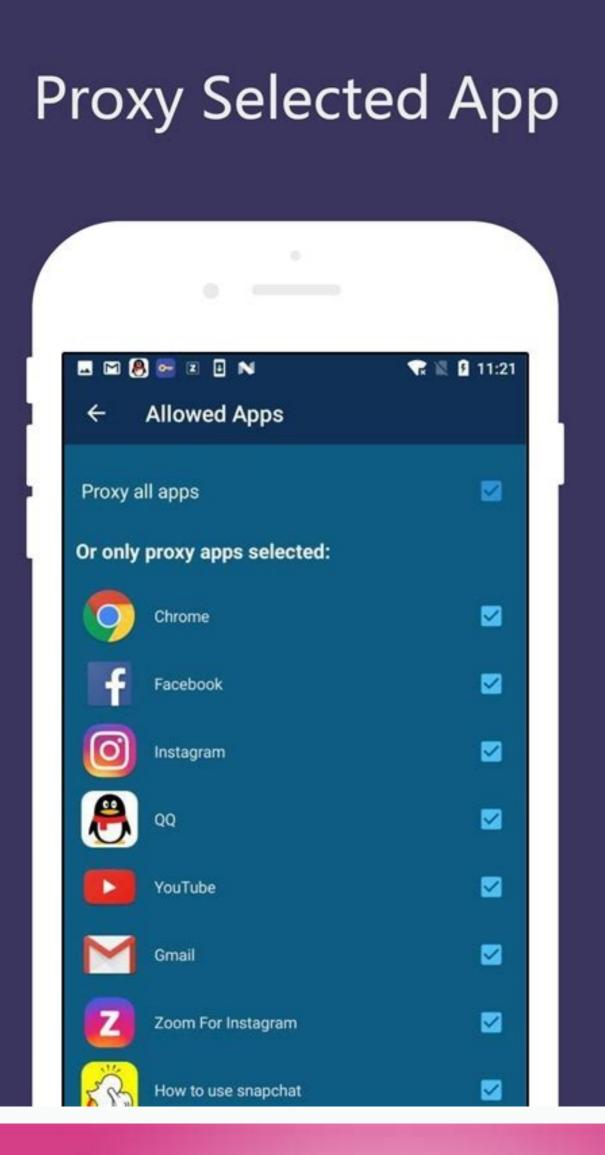
Free unlimited data apk

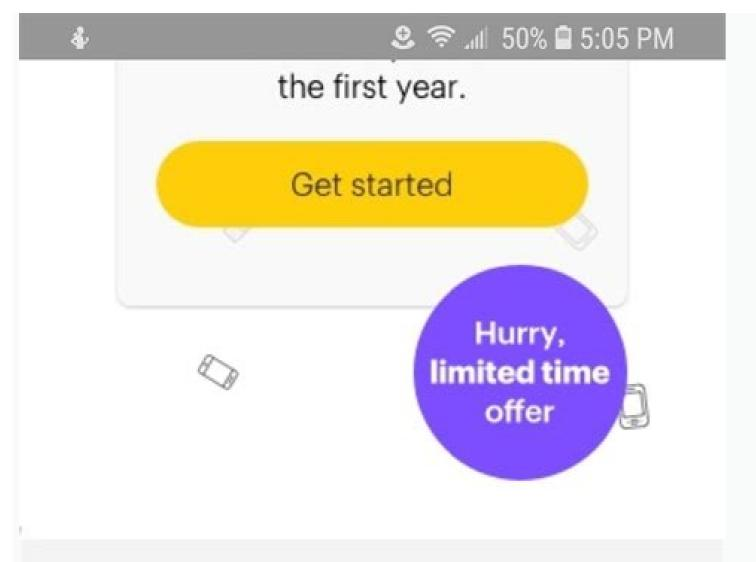
Continue












Hassle-free relief starts here

- Save \$900 in the first year vs. unlimited data from Verizon
- ✓ Get Unlimited data, talk & text free for 1 year
- Keep your phone and phone number
- No annual contracts, no activation fees a \$30 savings!

Get started

Savings until 7/31/19; then \$60/mo. for line 1, \$40/mo. for line 2 & \$30/mo./line for lines 3-5. Reqs. AutoPay (discount applied w/in 2 invoices), new account, bring your own eligible device & Sprint SIM card. Savings claim compared to Verizon Go Unlimited rate plan for 1 line as of 3/30/18. Data deprioritization during congestion. Other monthly charges apply.**



Free data internet vpn unlimited for all countries apk. Free fire mod apk data unlimited data apk download. Free vpn unlimited data apk download. Free unlimited data for mtn apk. Tumile mod apk data free coins unlimited.

Free Unlimited Data MTN (package name: com.internet.pack.FreeMTN) is developed by Data Bundle and the latest version of Free Unlimited Data is in the category Communication. You can check all apps from free unlimited data for MTN developers. This app is currently free. This app for Android 4.0+ can be downloaded from APKFab or Google Play. All APK/XAPK files on APKFab.com are original and 100% safe for fast download. Free MTN internet package listinternet package listinternet package internet package night internet package night internet package might internet package night internet n online package from sim offernew sim offer unlimited internet offer special internet offer telephone internet offer free internet application flat-rate call tariff mini top-up package offer close offer sim internet package hourly internet package minute package internetov ý package otnes roaming internet package international roaming package 1 day internet package int providers tv internet offers tv internet packages unlimited internet packages unlimited internet packages internet packa internet offersprepaid internet offers prepaid internet packagesmonthly configuration internet packagesinformation about internet packages offer internet package codeunlimited internet package offer internet offer internet package offer rate data package night internet package internet offer monthly package internet offer new package internet offer new package internet offer new offer new package internet offer new offer new offer new offer new package internet offer new package internet offer new 2018 mb check network code check free network for android check internet package prices unlimited internet package prices unlimited internet package prices unlimited internet package sim package internet packag social internet package data roaming packages voice packages recharge broadband internet wireless internet wireless internet wireless internet speed deals best sh broadband deals monthly internet wifi plans internet access tariffs internet calling packages basic internet packages internet access packages internet access phone packages internet access phone packages internet access phone packages internet access packages internet access packages internet access packages internet access packages internet packages internet packages internet access packages internet access packages internet simfree internet tricks free internet tricks free internet browsing apnu settings Read More Use HappyMod to download Mod APK with 3x speed. Download Uptodown Uptodown Technologies SL NAVIE Tools Nicoo · Aurora Store Aurora OSS Tools · Google Play Tools Google LLC Services · Tools Jojoy jojoyteam · Tools Allow Chrome to install unknown apps by going to Settings > Apps > Menu > Special Access > Install Unknown Apps. Install a file manager (such as Cx File Explorer or File Manager) so that you can find the APK file after downloading it to your phone. Download the APK file, open it and install it. Or transfer the APK file, open it and install it. Or transfer the APK file after downloading it to your phone. Download the APK files on Android 7 or later. Before you can download APK files using Chrome or another browser, you must first enable unknown apps: open your device's settings and tap Apps & notifications (or Apps on older versions of Android). Tap the three dots in the upper right corner. Tap Special Access. Tap Install Unknown Programs. Click Chrome (or whatever web browser you're using) Move Allow from this source to On. Now that your phone has been configured to allow installation of unknown apps, you will need a way to find the app file (APK file) on your phone to get it working. Android phones usually have a file manager app you can use, but if you don't have one, search Google Play for one of the best file managers for Android. For example, you can download Cx File Explorer or get a file manager. the easiestTo install the APK file on your Android device, you need to download it using your default Chrome browser. Find the website that offers the Android app and tap the link to download the APK file. Accept all pop-ups including "This file type may damage your device". Only download apk files from reputable sources. A quick Google search can often tell if an app (or the company that makes it) has a dubious reputation. If your phone's web browser, open the file browser, open the Downloads folder on your device, then tap the APK file. Grant the app all necessary permissions. Then tap Install at the bottom of the installation window. You will now see the available application in the list of installed programs. If your phone doesn't have internet access, or you can't use your browser to download a file for some other reason, you can still install apps from your computer. Download the APK file using your computer's web browser as above. Once downloaded, connect to your Android phone and upload the file. If you have never connected your phone to your computer with a USB cable and it will be mounted on your phone as a flash drive. When your phone is connected to your computer, it will appear as a different drive in your computer's file explorer. Move the APK file and install the app. If you don't have a USB cable, another solution is to install Google Play's Wi-Fi FTP server. Then use a free FTP client software on your computer to the phone's /sdcard/download folder. However, it has been improvedand requires an understanding of how to use FTP files. If the APK installer doesn't launch when you click it, there is an advanced workaround that might work. You can install the APK file on your Android using Minimal ADB and Fastboot on your computer and then install them. Run the tool and a command window will open. When the device ID will appear in the list of connected devices. You can now transfer the APK file. Use Windows Explorer to locate the downloaded APK file on your computer. Right-click the file and select Copy. In Windows Explorer, navigate to the Minimal ADB and Fastboot folder (usually c:\Program Files (x86)\Minimal ADB and Fastboot\). Put the APK file in this folder. Rename the APK file to something short so it can be easily entered as a command. In the same command window you opened earlier, type adb install application name (replace it with the APK file name). If you see the word Success, the app is installed on your phone. APK (Android application. It is like an executable file (EXE) for Windows or a package installed an Android application. It is like an executable file (EXE) for Windows or a package installed an Android application. It is like an executable file (EXE) for Windows or a package installed an Android application. APK file without realizing it. When you click the "Install" button, Google Play will automate the process of transferring the APK file to your phone and do it for you. If the Android app you want to install it manually. There are many websites where you can find non-Google Play apps to install. For example, visit Apk Pure, Reddit's apk directory, or APKMirror. FAQ Can APK files damage your Android? Maybe.An online download APKs from secure sources. Can I delete APK files on my Android? Yes. APK files are only used to install apps. After installing the app, you can delete the APK file. What is ConfigAPK in Android? ConfigAPK comes pre-installed on Android devices. Used to run APK files and install apps. Thank you for letting us know! Get the latest tech news every day Subscribe Tell us why! why!

